THE THOMPSON & LICHTNER COMPANY, INC.

CSS Architects, Inc. Wakefield, Massachusetts

EVALUATION OF BUILDING ENVELOPE

Newton Health Department Building Newton, Massachusetts

APPENDIX A

PHOTOGRAPHS




♠ PHOTOGRAPH I
General view of south elevation.



♠ PHOTOGRAPH 2
Partial view of west elevation.

Management of the state of the			
-			

e processo participant	To programme and the second se			



↑ PHOTOGRAPH 3


View in attic of efflorescence on the wall of the chimney and water stains on the roof decking, walls, and framing.



♠ PHOTOGRAPH 4


View in attic of water staining on the roof decking along the valley and hip of the roof above the northwest entrance.






↑ PHOTOGRAPH 5

View of west end wall with discoloration of the mastic on the terra cotta back-up wall due to water penetration.



↑ PHOTOGRAPH 6

View of water staining on the boarding and framing around the bottom of the attic vent.



PHOTOGRAPH 7

View of deteriorated mortar joints at a rowlock in the wall below a window sill.

₽ PHOTOGRAPH 8

View of rust scale on a lintel and cracks in the mortar joints in the brick wall beyond the window opening at the lintel.





↑ PHOTOGRAPH 9

View of cracking and deteriorated mortar joints below a scrolled capstone on top of the west end wall.



↑ PHOTOGRAPH 10

View of missing mortar between the brick wall and copper roofing where the roofing enters the brick masonry wall.



↑ PHOTOGRAPH 11

View of mortar patched brick and the bottom of the coal chute door covered by landscaping mulch.



↑ PHOTOGRAPH 12

View of missing mortar above step flashing, and holes in the step flashing.



♠ PHOTOGRAPH 13
View of a small spall in the stucco at ground level.



₱ PHOTOGRAPH 14

View of deteriorated stucco above the sidewalk steps on the west elevation.



₱ PHOTOGRAPH 15 View of holes in the copper barrel roofing at the front entryway.



↑ PHOTOGRAPH 16

View of east-sloped roof area at the end of the east-west wing with replacement slates along the hips and cracked and broken slates with flaking surfaces in the roof field.



♠ PHOTOGRAPH 17

View of south-sloped roof area on the east half of the east-west wing, showing groups of slates with delaminating surfaces, cracked and broken slates, and an out of position slate at the hip.



PHOTOGRAPH 18

View of a section of the slate roofs between dormers on the south elevation, showing broken and dislodged slate and deteriorated copper flashing with pin holes.



↑ PHOTOGRAPH 19

View of the south slope on the west half of the east-west wing, showing some deteriorated and cracked slate and a rusted cap on the west end wall.



↑ PHOTOGRAPH 20

View of the west slope on the north wing, showing delaminated, cracked, broken, and missing slates.



♠ PHOTOGRAPH 21

View of delaminated and broken slates on the fan roof above the main entryway.



↑ PHOTOGRAPH 22

View of holes in the rusted cap flashing on the end of the north dormer on the west half of the east-west wing.



↑ PHOTOGRAPH 23

View of damaged end of gutter on the south elevation between the chimney and south entrance.



₱ PHOTOGRAPH 24

View of gutter along the north elevation of the east wing, including a view of unpainted wood trim and an open joint between the back of the gutter and the building.