



Design, Inc.

ARCHITECTS

35 Main Street Milford, MA 01757 (P) 781.407.0000 (P) 508.384.8838 Contact@HPADesign.com

CONSTRUCTION BY:

CAROL QUINN

68 EVERGREEN AVE. NEWTON, MA

	·		
	В		RE-ISS FOR APPROVALS
	Α	3/6/19	ISS FOR APPROVALS
$\overline{}$	E\/IS	SIONS:	-

PROJECT #: 20190017

MARCH 3, 2019

DRAWN BY: DEY

CHECKED BY: HPA

SCALE: SEE DRAWING

SHEET TITLE:

FIRST FLOOR PLAN

These drawings and specifications were prepared for use at the location indicated hereon. Publication and use is expressly limited to the identified location. Re—use or reproduction by any method, in whole or in part, is prohibited without the written permission of Architect. © 2019

 Λ . Λ

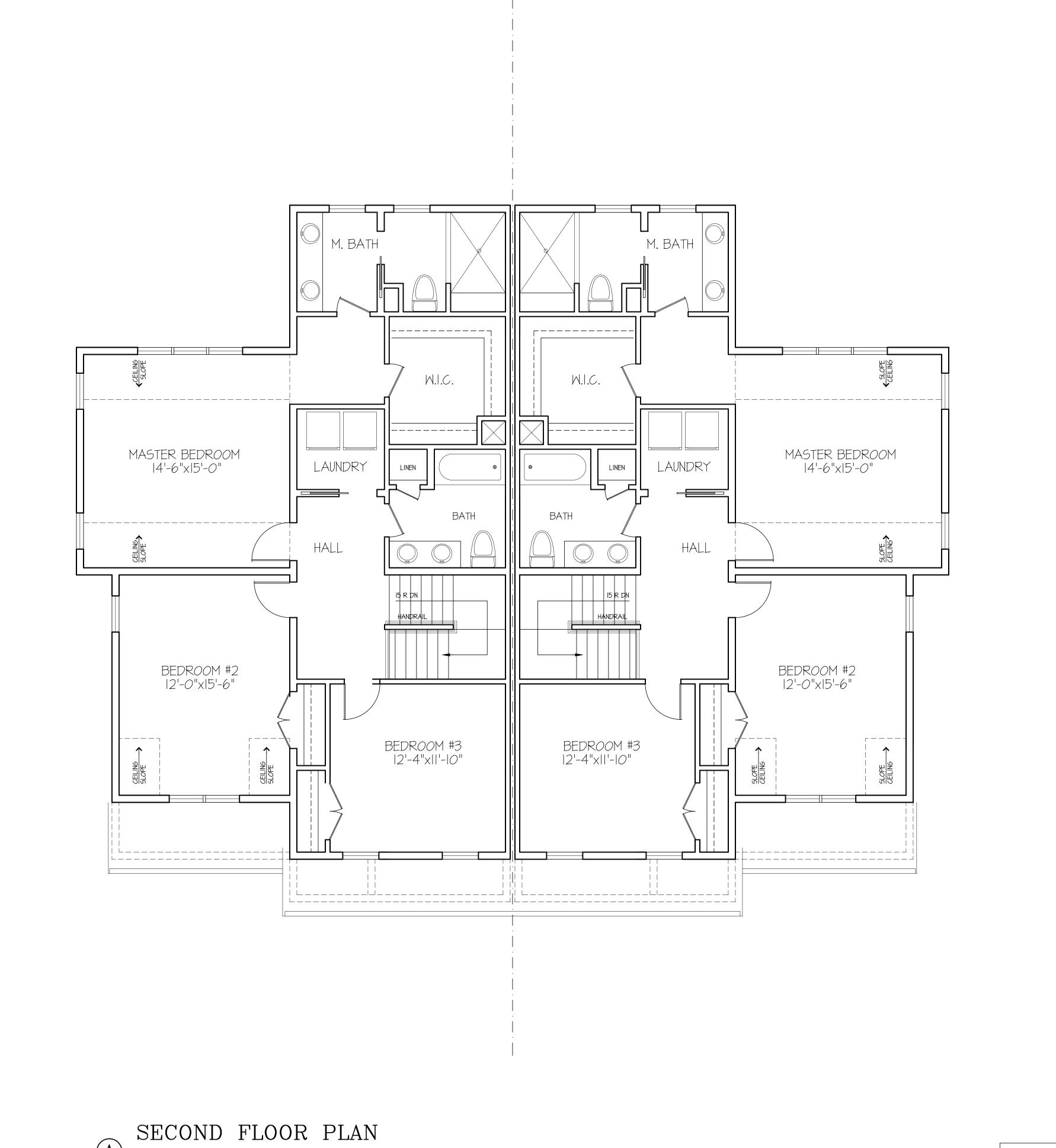
Sheet --- of

FIRST FLOOR PLAN

1/4" = 1'

1st FLOOR LIVING SPACE - 977 SF PER UNIT

The square footage indicated is living space calculated from the exterior face of wall stud. It does not include decks, porches, garages, volumes, uninhabitable & unconditioned spaces. All dimensions and square footages are approximate and subject to change without notice. HPA Design, Inc. assumes no responsibility for technical, typographical, and/or other inaccuracies or errors. © 2019 HPA Design, Inc.





Design, Inc.

ARCHITECTS

35 Main Street Milford, MA 01757 (P) 781.407.0000 (P) 508.384.8838 Contact@HPADesign.com

CONSTRUCTION BY:

CAROL QUINN

68 EVERGREEN AVE. NEWTON, MA

В	4/5/19	RE-ISS FOR APPROVALS
	- 1- 1	ISS FOR APPROVALS

PROJECT #: 20190017

MARCH 3, 2019

DRAWN BY: DEY

CHECKED BY: HPA

SEE DRAWING SCALE:

SHEET TITLE:

SECOND FLOOR PLAN

These drawings and specifications were prepared for use at the location indicated hereon. Publication and use is expressly limited to the identified location. Re—use or reproduction by any method, in whole or in part, is prohibited without the written permission of Architect. © 2019

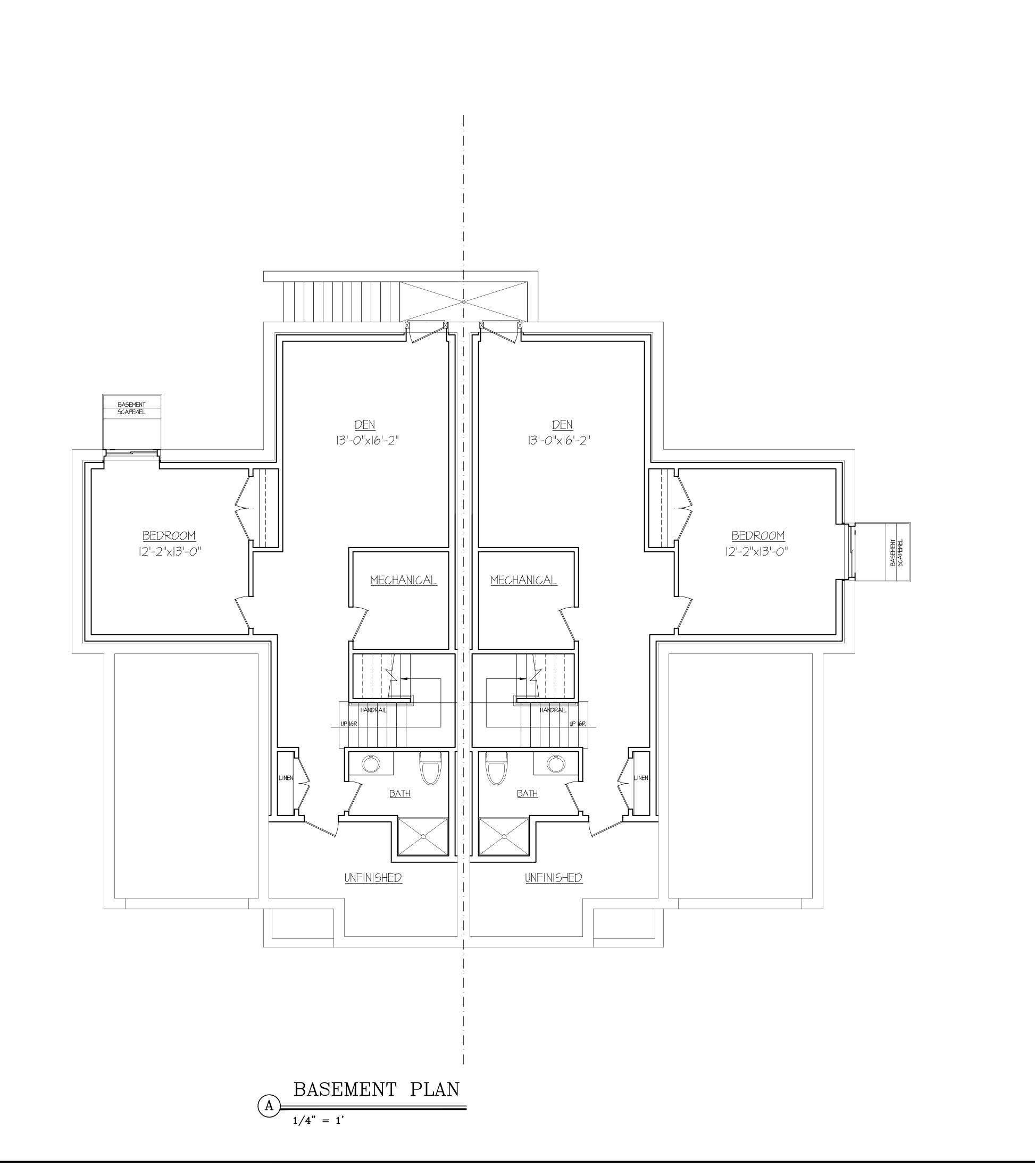
Sheet --- of

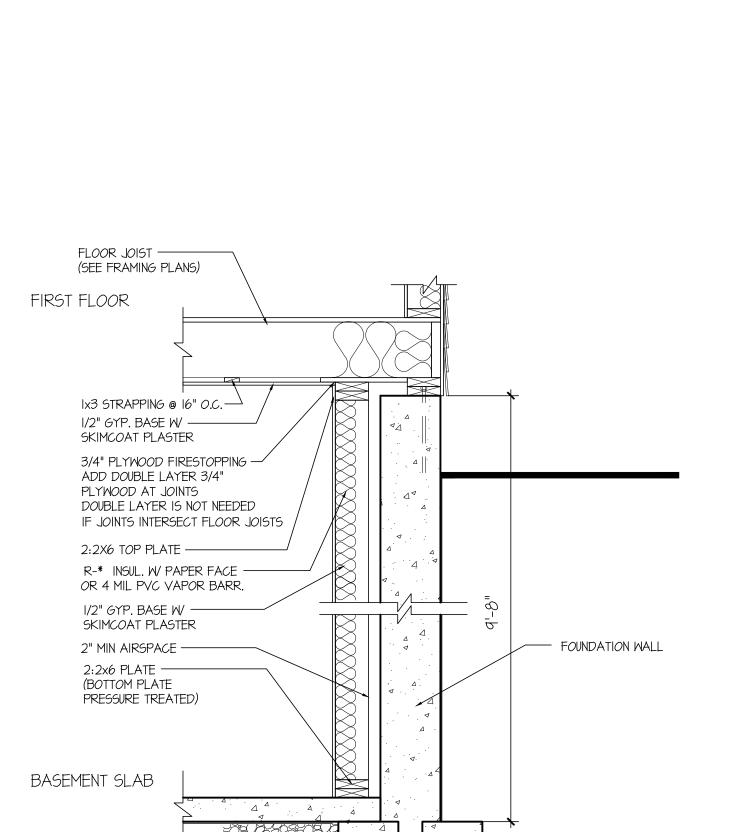
2nd FLOOR LIVING SPACE - 1.153 SF PER

The square footage indicated is living space calculated from the exterior face of wall stud. It does not include decks, porches, garages, volumes, uninhabitable & unconditioned spaces. All dimensions and square footages are approximate and subject to change without notice.

HPA Design, Inc. assumes no responsibility for technical, typographical, and/or other

inaccuracies or errors. © 2019 HPA Design, Inc.





BASEMENT WALL DETAIL

* REFER TO

HERS REPORT

FOR THESE R-VALUES.



ARCHITECTS

35 Main Street Milford, MA 01757 (P) 781.407.0000 (P) 508.384.8838 Contact@HPADesign.com

CONSTRUCTION BY:

CAROL QUINN

68 EVERGREEN AVE. NEWTON, MA

B 4/5/19 RE-ISS FOR APPROVALS A 3/6/19 ISS FOR APPROVALS REVISIONS:

PROJECT #: 20190017

MARCH 3, 2019

DRAWN BY: DEY

CHECKED BY: HPA

SEE DRAWING SCALE:

SHEET TITLE:

BASEMENT PLAN

These drawings and specifications were prepared for use at the location indicated hereon. Publication and use is expressly limited to the identified location. Re—use or reproduction by any method, in whole or in part, is prohibited without the written permission of Architect. © 2019

Sheet --- of

BASEMENT LIVING SPACE - 766 SF PER

The square footage indicated is living space calculated from the exterior face of wall stud. It does not include decks, porches, garages, volumes, uninhabitable & unconditioned spaces.
All dimensions and square footages are approximate and subject to change without notice. HPA Design, Inc. assumes no responsibility for technical, typographical, and/or other inaccuracies or errors. © 2019 HPA Design, Inc.





ARCHITECTS

35 Main Street Milford, MA 01757 (P) 781.407.0000 (P) 508.384.8838 Contact@HPADesign.com

CONSTRUCTION BY:

CAROL QUINN

68 EVERGREEN AVE. NEWTON, MA

	В	4/5/19	RE-ISS FOR APPROVALS
	A	3/6/19	ISS FOR APPROVALS
R	EVIS	SIONS:	

PROJECT #: 20190017

MARCH 3, 2019

DRAWN BY: DEY

CHECKED BY: HPA

SCALE: SEE DRAWING

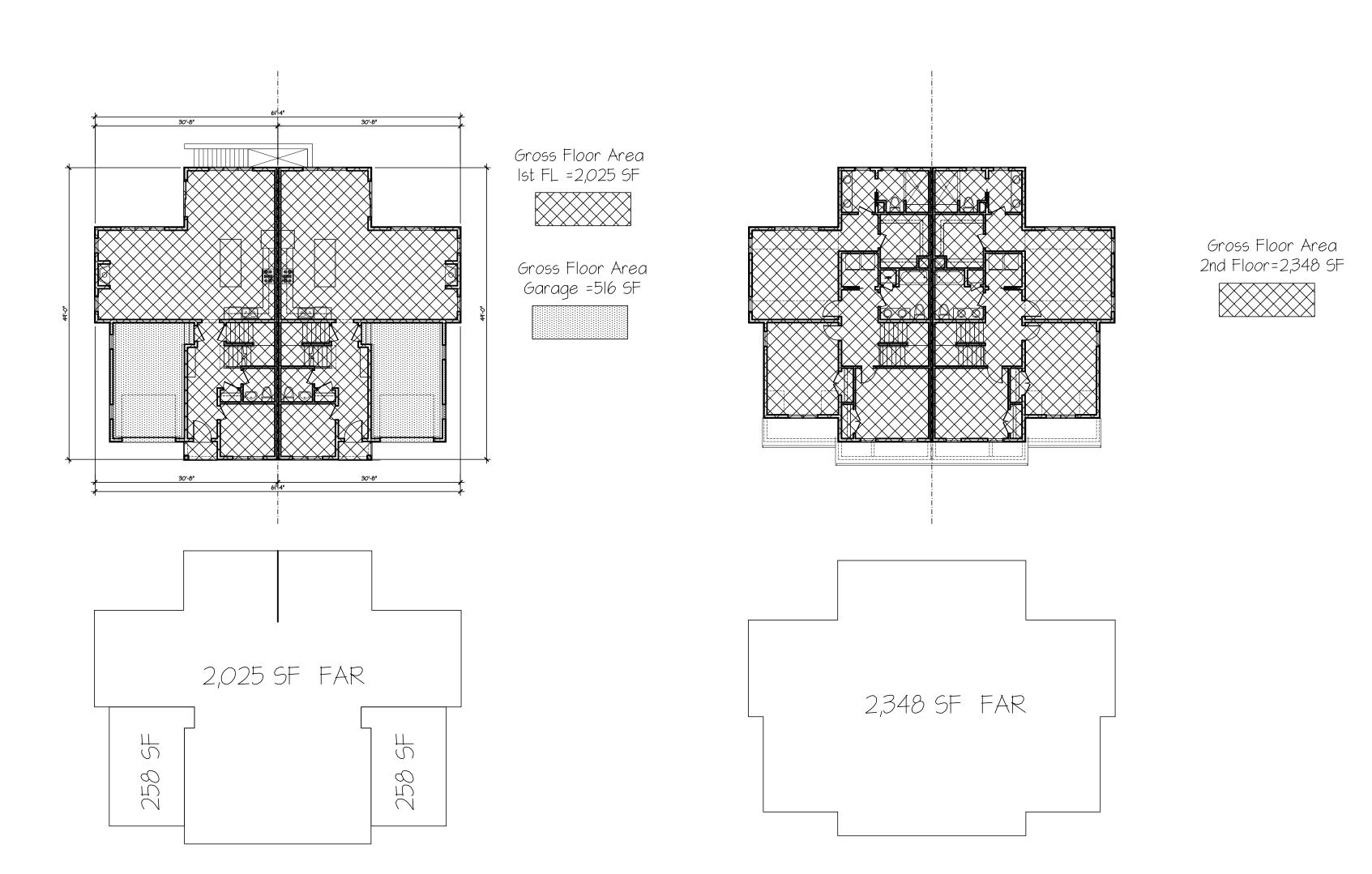
SHEET TITLE:

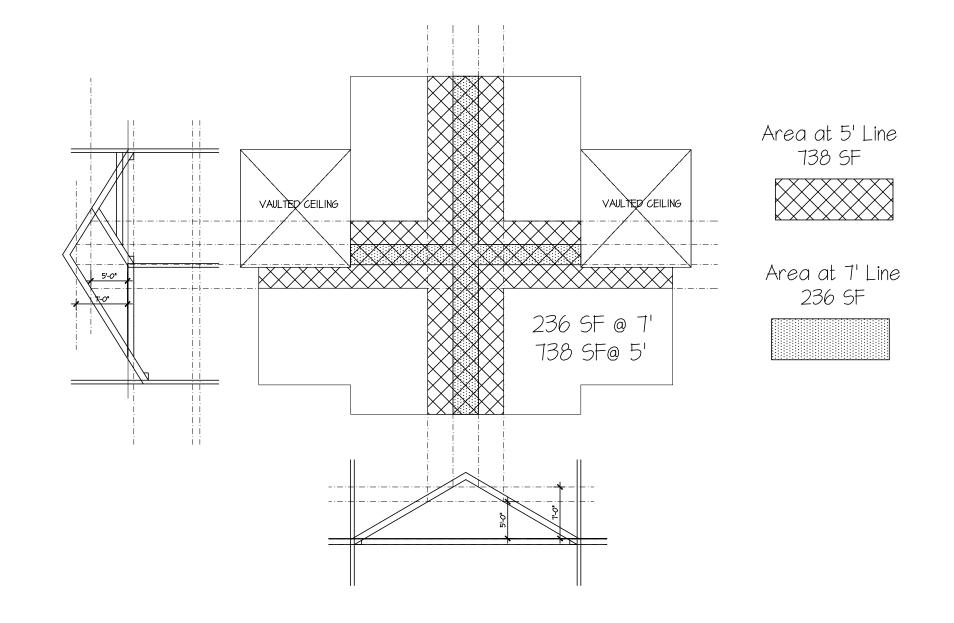
ELEVATIONS

These drawings and specifications were prepared for use at the location indicated hereon. Publication and use is expressly limited to the identified location. Re—use or reproduction by any method, in whole or in part, is prohibited without the written permission of Architect. © 2019

Sheet --- of







236 SF/ 738 SF = .320 * 100 = 32.0% SINCE THE AREA OF THE ATTIC AT 7' IS LESS THAN 50% OF THE AREA OF THE ATTIC AT 5', THE ATTIC DOES NOT NEED TO BE COUNTED TOWARDS THE FAR.

LOT INFORMATION

Lot Zone SR-3* Lot Area | 12,27| sf +/-* Max. Allowed FAR .40** Max. Gross Floor Area Allowed 4,908 sf**

* Note: LOT AREA, ZONE ETC., WAS TRANSFERED FROM DRAWINGS PREPARED BY; VTP ASSOCIATES, INC., DATED OCTOBER 3, 2018

** Note: MAXIMUM ALLOWABLES TRANSFERED FROM CITY OF NEWTON'S 'FAR' CALCUATOR

PROPOSED GROSS FLOOR AREA INFORMATION

Gross Floor Area Ist Floor 2,025 sf 516 sf Gross Floor Area Garage Gross Floor Area 2nd Floor 2,348 sf O * Mass Below 1st Story Gross Floor Area Osf*** Above the 2nd Story

4,889 sf

Total Proposed Gross Floor Area

Total Proposed Gross Floor Area

= Proposed FAR .398 Lot Area | 12,27| sf +/-*

Proposed FAR .398 < Max. Allowed FAR .40

Design, Inc.

ARCHITECTS

35 Main Street Milford, MA 01757 (P) 781.407.0000 (P) 508.384.8838 Contact@HPADesign.com

CONSTRUCTION BY:

CAROL QUINN

68 EVERGREEN AVE. NEWTON, MA

В	4/5/19	RE-ISS FOR APPROVALS
A	7/6/10	ISS FOR APPROVALS

PROJECT #: 20190017

MARCH 3, 2019

DRAWN BY: DEY

CHECKED BY: HPA

SEE DRAWING SCALE:

SHEET TITLE:

AREA ANALYSIS

These drawings and specifications were prepared for use at the location indicated hereon. Publication and use is expressly limited to the identified location. Re—use or reproduction by any method, in whole or in part, is prohibited without the written permission of Architect. © 2019

 $\mathbb{Z}1.1$

Sheet --- of ---